

Piezoelectronic Buzzers

Pin terminal/Lead Without oscillator circuit

PS series

Issue date: July 2008

• All specifications are subject to change without notice.

• Conformity to RoHS Directive: This means that, in conformity with EU Directive 2002/95/EC, lead, cadmium, mercury, hexavalent chromium, and specific bromine-based flame retardants, PBB and PBDE, have not been used, except for exempted applications.

&TDK

Conformity to RoHS Directive

Piezoelectronic Buzzers(without circuit) PS Series(Pin Terminal/Lead)

FEATURES

- The PS series are high-performance buzzers that employ unimorph piezoelectric elements and are designed for easy incorporation into various circuits.
- They feature extremely low power consumption in comparison to electromagnetic units.
- Because these buzzers are designed for external excitation, the same part can serve as both a musical tone oscillator and a buzzer.
- They can be used with automated inserters. Moisture-resistant models are also available.
- The lead wire type(PS1550L40N) with both-sided adhesive tape installed easily is prepared.

External dimensions

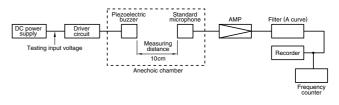
SPECIFICATIONS AND CHARACTERISTICS

APPLICATIONS

Electric ranges, washing machines, computer terminals, various devices that require speech synthesis output.

SOUND MEASURING METHOD

Characteristics



		External dimensions			Characteristics		
Туре	Part No.	Outer diameter	Height	Pitch	Sound pressure	Frequency	Input voltage
		(mm)	(mm)	(mm)	(dB(A)/10cm)	(kHz)	(Vo-p)[Rectangular wave]
PS12 Type	PS1240P02BT	ø12.2	6.5	5	70 min.	4	3
FS12 Type	PS1240P02CT3	ø12.2	3.5	5	60 min.	4	3
	PS1440P02BT	ø14	8	5	75 min.	4	3
PS14 Type	PS1420P02CT	ø14	11	5	70 min.	2	5
PS17 Type	PS1720P02	ø17	8	10	70 min.	2	3
	PS1927P02	ø19	10.5 [excluding terminal]	20	90 min.	2.7	10
PS19 Type	PS1920P02	ø19	10.5 [excluding terminal]	20	80 min.	2	10
Others	PS1550L40N	ø15 1.6 —		Depend on the installation condition			
Туре	Part No.	Applications		Features			
	PS1240P02BT				Automatic mountat	ole • 12.7mm p	pitch radial taping
PS12 Type	PS1240P02CT3	 For warning and alarm sounds of home appliances(air conditioners, refrigerators, fan forced heaters, cordless telephones, etc.) 		Thin type • Automatic mountable • 12.7mm pitch radial taping			
	PS1440P02BT			High sound pressure Automatic mountable 15mm pitch radial taping			
PS14 Type	PS1420P02CT			Low frequency tone • Automatic mountable • 15mm pitch radial taping			
PS17 Type	PS1720P02			Low frequency tone High sound pressure			
	PS1927P02	For potted circu	iit (washing	High sound pressure • Water-proof processing element			
PS19 Type	PS1920P02	machines, drying machines, hot water supply systems, etc.)		Low frequency tone • Water-proof processing element			
Others	PS1550L40N	Digital camera		· Compact,	Thin type • Fix in both	th-sided adhes	ive tape

• Conformity to RoHS Directive: This means that, in conformity with EU Directive 2002/95/EC, lead, cadmium, mercury, hexavalent chromium, and specific bromine-based flame retardants, PBB and PBDE, have not been used, except for exempted applications.

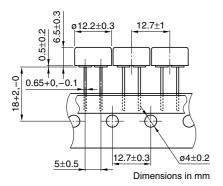
· All specifications are subject to change without notice.



PIN TERMINAL TYPE PS12 TYPE PS1240P02BT FEATURES

- Miniature size(ø12.2×T6.5mm).
- High cost performance.
- Suitable for automatic radial taping machine(12.7mm-pitch).

SHAPES AND DIMENSIONS

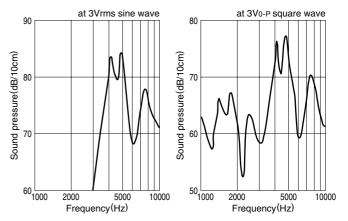




SPECIFICATIONS AND CHARACTERISTICS

Sound pressure		70dBA/ 10cm min.	[at 4kHz, 3Vo-P rectangular wave, measuring temperature: 25±5°C, humidity: 60±10%]
Temperature Operating		–20 to +70°C	
range	Storage	–30 to +80°C	
Maximum input voltage		30Vo-p max.	[without DC bias]
Minimum delivery unit		2500 pieces	[500 pieces/1 reel×5 reels]

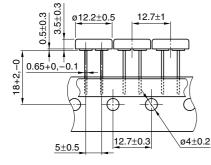
FREQUENCY SOUND PRESSURE CHARACTERISTICS SINE WAVE DRIVE SQUARE WAVE DRIVE



PS1240P02CT3 FEATURES

- Thin type(ø12.2×T3.5mm).
- Suitable for automatic radial taping machine(12.7mm-pitch).

SHAPES AND DIMENSIONS



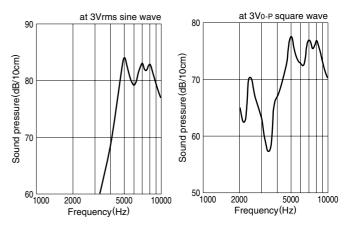
Dimensions in mm



SPECIFICATIONS AND CHARACTERISTICS

Sound pressure	60dBA/ 10cm min.	[at 4kHz, 3V _{0-P} rectangular wave, measuring temperature: 25±5°C, humidity: 60±10%]
Temperature Operating	–20 to +70°C	
range Storage	-30 to +80°C	
Maximum input voltage	30V0-P max.	[without DC bias]
Minimum delivery unit	2500 pieces	[500 pieces/1 reel×5 reels]

FREQUENCY SOUND PRESSURE CHARACTERISTICSSINE WAVE DRIVESQUARE WAVE DRIVE

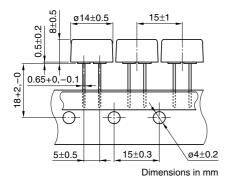




PS14 TYPE PS1440P02BT FEATURES

- High sound pressure.
- Miniature size(ø14×T8mm).
- Suitable for automatic radial taping machine(15mm-pitch).

SHAPES AND DIMENSIONS

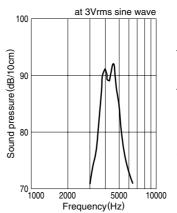


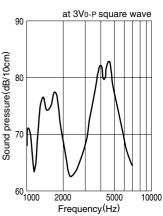


SPECIFICATIONS AND CHARACTERISTICS

Sound pressure		75dBA/ 10cm min.	[at 4kHz, 3V _{0-P} rectangular wave, measuring temperature: 25±5°C, humidity: 60±10%]
Temperature Operating		–20 to +70°C	
range	Storage	–30 to +80°C	
Maximum input voltage		30Vo-p max.	[without DC bias]
Minimum delivery unit		1750 pieces	[350 pieces/1 reel×5 reels]

FREQUENCY SOUND PRESSURE CHARACTERISTICS SINE WAVE DRIVE SQUARE WAVE DRIVE

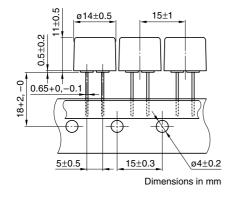




PS1420P02CT FEATURES

- Low frequency tone(2kHz).
- Suitable for automatic radial taping machine(15mm-pitch).

SHAPES AND DIMENSIONS

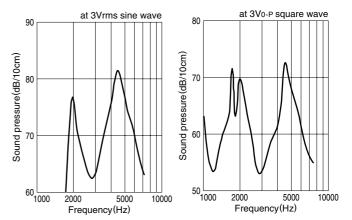




SPECIFICATIONS AND CHARACTERISTICS

Sound pressure		70dBA/ 10cm min.	[at 2kHz, 5V0-P rectangular wave, measuring temperature: 25±5°C, humidity: 60±10%]
Temperature Operating		–20 to +70°C	
range	Storage	–30 to +80°C	
Maximum input voltage		30Vo-p max.	[without DC bias]
Minimum delivery unit		1750 pieces	[350 pieces/1 reel×5 reels]

FREQUENCY SOUND PRESSURE CHARACTERISTICS SINE WAVE DRIVE SQUARE WAVE DRIVE

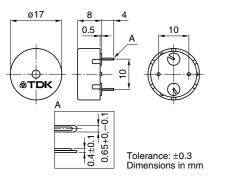




PS17 TYPE PS1720P02 FEATURES

- Low frequency tone.
- High sound pressure.

SHAPES AND DIMENSIONS

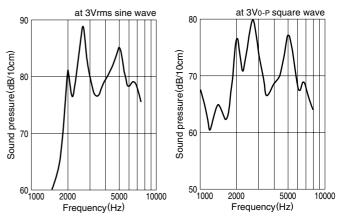




SPECIFICATIONS AND CHARACTERISTICS

Sound pressure		70dBA/ 10cm min.	[at 2kHz, 3Vo-P rectangular wave, measuring temperature: 25±5°C, humidity: 60±10%]
Temperature Operating		–20 to +70°C	
range	Storage	–30 to +80°C	
Maximum input voltage		30Vo-p max.	[without DC bias]
Minimum delivery unit		1500 pieces	

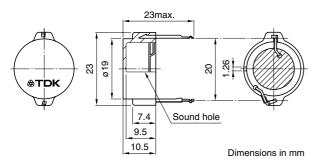
FREQUENCY SOUND PRESSURE CHARACTERISTICS SINE WAVE DRIVE SQUARE WAVE DRIVE



PS19 TYPE PS1920P02 FEATURES

- Low frequency tone(2kHz).
- · Piezo element is coated with water proof processing.

SHAPES AND DIMENSIONS



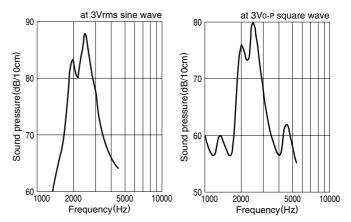
• It considers that water escapes from sound release hole and please decide an attachment angle.



SPECIFICATIONS AND CHARACTERISTICS

	ctangular mperature: 60±10%]
Temperature Operating -20 to +70°C	
range Storage -30 to +80°C	
Maximum input voltage 20Vo-P max. [without DC bias]	
Minimum delivery unit 600 pieces	

FREQUENCY SOUND PRESSURE CHARACTERISTICS SINE WAVE DRIVE SQUARE WAVE DRIVE



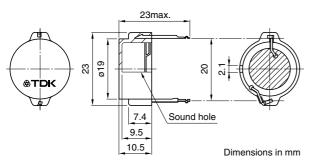
• All specifications are subject to change without notice.



PS19 TYPE PS1927P02 FEATURES

- · High sound pressure.
- · Piezo element is coated with water proof processing.

SHAPES AND DIMENSIONS



• It considers that water escapes from sound release hole and please decide an attachment angle.



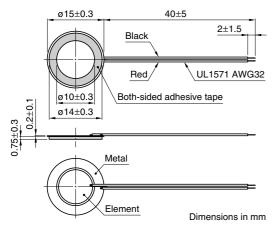
LEAD WIRE TYPE

PS15 TYPE PS1550L40N

FEATURES

- Miniature size(ø15×T1.6mm).
- High cost performance.
- The installation of this type is easy with both-sided tape.
- This product adopts an excellent both-sided adhesive tape in bonding and the sound characteristic.

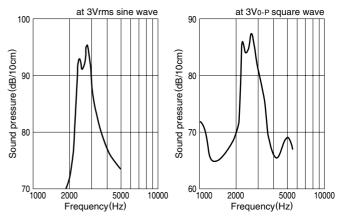
SHAPES AND DIMENSIONS



SPECIFICATIONS AND CHARACTERISTICS

Sound pressure		90dBA/ 10cm min.	[at 2.7kHz, 10Vo-P rectangular wave, measuring temperature: 25±5°C, humidity: 60±10%]
Temperature Operating		–20 to +70°C	
range Storage		–30 to +80°C	
Maximum input voltage		20Vo-p max.	[without DC bias]
Minimum delivery unit		600 pieces	

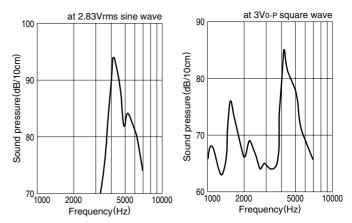
FREQUENCY SOUND PRESSURE CHARACTERISTICS SINE WAVE DRIVE SQUARE WAVE DRIVE



SPECIFICATIONS AND CHARACTERISTICS

Temperature Operating –20 to +70°C						
range	Storage	–30 to +80°C				
Maximum input voltage		20Vo-p max.	[without DC bias]			
Minimum delivery unit		4000 pieces				

FREQUENCY SOUND PRESSURE CHARACTERISTICS SINE WAVE DRIVE SQUARE WAVE DRIVE



* The frequency characteristic changes depending on the case shape and the installation method.

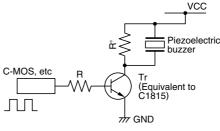
• All specifications are subject to change without notice.

⇔T

PRECAUTIONS FOR USE

- Do not apply DC bias to the piezoelectric buzzer; otherwise insulation resistance may become low and affect the performance.
- Do not supply any voltage higher than applicable to the piezoelectric buzzer.
- Do not use the piezoelectric buzzer outdoors. It is designed for indoor use. If the piezoelectric buzzer has to be used outdoors, provide it with waterproofing measures; it will not operate normally if subjected to moisture.
- Do not wash the piezoelectric buzzer with solvent or allow gas to enter it while washing; any solvent that enters it may stay inside a long time and damage it.
- A piezoelectric ceramic material of approximately 100µm thick is used in the sound generator of the buzzer. Do not press the sound generator through the sound release hole otherwise the ceramic material may break. Do not stack the piezoelectric buzzers without packing.
- Do not apply any mechanical force to the piezoelectric buzzer; otherwise the case may deform and result in improper operation.
- Do not place any shielding material or the like just in front of the sound release hole of the buzzer; otherwise the sound pressure may vary and result in unstable buzzer operation. Make sure that the buzzer is not affected by a standing wave or the like.
- Be sure to solder the buzzer terminal at 350°C max.(80W max.)(soldering iron trip) within 5 seconds using a solder containg silver.
- Avoid using the piezoelectric buzzer for a long time where any corrosive gas (H₂S, etc.) exists; otherwise the parts or sound generator may corroded and result in improper operation.
- · Be careful not to drop the piezoelectric buzzer.

RECOMMENDED OPERATING CIRCUIT EXAMPLE



 * Resistor to do charging and discharging to a piezoelectric element (Value of about 1k Ω is good efficiency).

• All specifications are subject to change without notice.